# Shire of Kalamunda

# **General Services Committee**

Minutes for 5 July 2010



# **SHIRE OF KALAMUNDA**

# Index for General Services Committee Meeting held 5 July 2010

1.0	OFFICIAL OPENING				
2.0	ATTENDANCE, APOLOGIES AND LEAVE OF ABSENCE PREVIOUSLY APPROVED				
3.0	PUBLIC QUESTION TIME				
4.0	PETITIONS/DEPUTATIONS4				
5.0	APPLICATIONS FOR LEAVE OF ABSENCE4				
6.0	CONFIRMATION OF MINUTES OF PREVIOUS MEETING4				
7.0	ANNOUNCEMENTS BY THE PERSON PRESIDING WITHOUT DISCUSSION4				
8.0	MATTERS FOR WHICH MEETING MAY BE CLOSED4				
9.0	DISCLOSURE OF INTERESTS				
10.0	REPC	ORT TO COUNCIL	5		
	66.	Creditors Accounts Paid during the period 26 May 2010 to 22 June 2010	6		
	67.	Financial Activity Statements for the Period 31 May 2010	8		
	68.	Debtors and Creditors Report	. 13		
	69.	Rates Debtors Report	. 15		
	70.	Asset Financing and Borrowing Policy	. 17		
	71.	Munday Road, High Wycombe - Request for Traffic Calming Device	. 19		
11.0	MOT	IONS OF WHICH PREVIOUS NOTICE HAS BEEN GIVEN	. 21		
12.0	QUESTIONS BY MEMBERS WITHOUT NOTICE21				
13.0	QUESTIONS BY MEMBERS OF WHICH DUE NOTICE HAS BEEN GIVEN 2				
14.0	URGENT BUSINESS APPROVED BY THE PERSON PRESIDING OR BY DECISION21				
15.0	MATTERS CLOSED TO THE PUBLIC2				
16.0	CLOS	SURE	. 21		



# Minutes of General Services Committee Held in the Council Chambers 2 Railway Road, Kalamunda Monday 5 July 2010

#### 1.0 OFFICIAL OPENING

1.1 The Chairman opened the meeting at 6.33 pm and welcomed Councillors, Staff and Members of the Public Gallery.

#### 2.0 ATTENDANCE, APOLOGIES AND LEAVE OF ABSENCE PREVIOUSLY **APPROVED**

#### 2.1 **ATTENDANCE**

Councillors

Donald McKechnie (SHIRE PRESIDENT) NORTH WARD Sue Bilich **NORTH WARD** Margaret Thomas NORTH WARD Maureen Robinson SOUTH WEST WARD Allan Morton SOUTH WEST WARD Geoff Stallard SOUTH EAST WARD Frank Lindsey SOUTH EAST WARD Carol Everett SOUTH EAST WARD Peter Heggie NORTH WEST WARD Martyn Cresswell (CHAIRMAN) NORTH WEST WARD NORTH WEST WARD

Dylan O'Connor

Members of Staff

James Trail CHIEF EXECUTIVE OFFICER **Bob Searle** DIRECTOR OF CORPORATE SERVICES Kevin O'Connor DIRECTOR OF COMMUNITY DEVELOPMENT Clayton Higham DIRECTOR OF PLANNING & DEVELOPMENT **SERVICES** 

DIRECTOR OF ENGINEERING SERVICES Mahesh Singh Michelle Clark EXECUTIVE ASSISTANT CHIEF EXECUTIVE

**OFFICER** 

**Darrell Forrest** MANAGER GOVERNANCE Simon Miller MANAGER OPERATIONS Davina Sandhu MANAGER HUMAN RESOURCES AND

ORGANISATIONAL DEVELOPMENT

Donna McPherson MINUTE SECRETARY **Members of Public** 

3

**Members of Press** 

0

2.2 Apologies

Noreen Townsend

SOUTH WEST WARD

2.3 <u>Leave of Absence Previously Approved</u>

Nil.

#### 3.0 PUBLIC QUESTION TIME

A period of not less than 15 minutes is provided to allow questions from the gallery on matters relating to the functions of this Committee. For the purposes of Minuting, these questions and answers are summarised.

3.1 Nil.

#### 4.0 PETITIONS/DEPUTATIONS

4.1 <u>Opposition to the Proposed re-development of the Hare Krishna Temple at 159 Canning Road, Kalamunda</u>

A petition opposing the re-development of the property at 159 Canning Road, Kalamunda was tabled. The CEO advised the application would be considered at the Planning Services Committee of 12 July 2010.

## 5.0 APPLICATIONS FOR LEAVE OF ABSENCE

5.1 Nil.

# 6.0 CONFIRMATION OF MINUTES OF PREVIOUS MEETING

That the Minutes of the General Services Committee Meeting held on 8 June 2010 is confirmed as a true and correct record of the proceedings.

Moved: Cr Peter Heggie Seconded: Cr Geoff Cr Stallard

#### **CARRIED UNANIMIOUSLY**

# 7.0 ANNOUNCEMENTS BY THE PERSON PRESIDING WITHOUT DISCUSSION

7.1 Nil.

#### 8.0 MATTERS FOR WHICH MEETING MAY BE CLOSED

8.1 Nil.

#### 9.0 DISCLOSURE OF INTERESTS

# <u>Disclosure of Financial and Proximity Interests</u>

- (a) Members must disclose the nature of their interest in matters to be discussed at the meeting. (Section 5.65 of the Local Government Act 1995).
- (b) Employees must disclose the nature of their interest in reports or advice when giving the report or advice to the meeting. (Section 5.70 of the Local Government Act 1995)

# 9.1 Nil.

# <u>Disclosure of Interest Affecting Impartiality</u>

(a) Members and staff must disclose their interest in matters to be discussed at the meeting in respect of which the member or employee had given or will give advice.

# 9.2 Nil.

#### 10.0 REPORT TO COUNCIL

#### Please Note:

Declaration of financial/conflict of interests to be recorded prior to dealing with each item.

Item No.	
66.	Creditors Accounts Paid during the period 26 May 2010 to 22 June 2010
67.	Financial Activity Statements for the Period 31 May 2010 8
68.	Debtors and Creditors Report13
69.	Rates Debtors Report
70.	Asset Financing and Borrowing Policy17
71.	Munday Road, High Wycombe - Request for Traffic Calming Device .19

# 66. Creditors Accounts Paid during the period 26 May 2010 to 22 June 2010

Previous Items: N/A

Responsible Officer Director Corporate Services

Service Area: Corporate

File Reference:

Applicant: N/A Owner: N/A

Attachments Attachment 1 – Creditor Payments 26 May 2010 to 22

June 2010 (Attachments Page 1)

#### **PURPOSE**

1. To receive creditors' accounts paid during the period 26 May 2010 to 22 June 2010.

#### **BACKGROUND**

- 2. It is a requirement of the Local Government (Financial Management) Regulations 1996 (Regulation 12) that a list of Creditors' Accounts Paid is compiled each month.
- 3. The report is required to show payee's name, the amount of the payment, the date of the payment, and sufficient information to identify the transaction.

#### **DETAILS**

4. Accordingly, the list of Creditors' paid during the period 26 May 2010 to 22 June 2010 is attached.

#### STATUTORY AND LEGAL IMPLICATIONS

5. Nil.

#### **POLICY IMPLICATIONS**

6. Nil.

# PUBLIC CONSULTATION/COMMUNICATION

7. Nil.

# FINANCIAL IMPLICATIONS

8. Nil.

# STRATEGIC AND SUSTAINABILITY IMPLICATIONS

9. Nil.

# **OFFICER COMMENT**

10. Nil.

# COMMITTEE RECOMMENDATION TO COUNCIL GSC-66/2010

1. That the list of Creditors' paid during the period 26 May 2010 to 22 June 2010 attached be received by Council in accordance with the requirements of Regulation 12 of the Local Government (Financial Management) Regulations 1996.

Moved: Cr Margaret Thomas Seconded: Cr Maureen Robinson

# 67. Financial Activity Statements for the Period 31 May 2010

Previous Items: N/A

Responsible Officer Director Corporate Services

Service Area: Corporate File Reference: FI-SRR-006

Applicant: N/A Owner: N/A

Attachments Attachment 1 – Financial Activity Statements – as at 31

May 2010 (Attachments Page 11)

#### **PURPOSE**

1. To receive the draft financial activity statement reports for the period ended 31 May 2010.

#### **BACKGROUND**

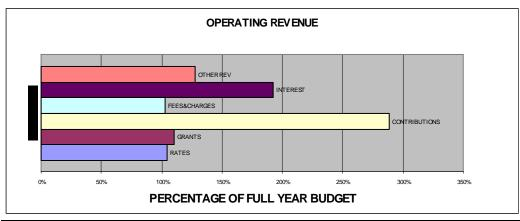
- 2. Attached are the financial activity statement reports for the period ending 31 May 2010 prepared in accordance with the requirements of Section 34 of the Local Government (Financial Management) Regulations 1996.
- 3. It is also a requirement of this regulation that each financial year a local government is to adopt a percentage or value to be used in statements of financial activity for reporting material variances.

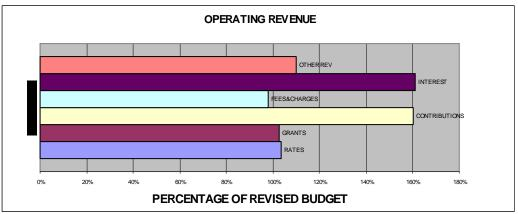
#### **DETAILS**

- 4. It has previously been agreed a percentage value of 10% variance be used for the Financial Activity Statement. This amount is in accordance with the materiality provision of the Australian Accounting Standards (refer AAS5) which is also set at 10%.
- 5. Refer for the comments relating to the above mentioned variances.
- 6. Financial Commentary

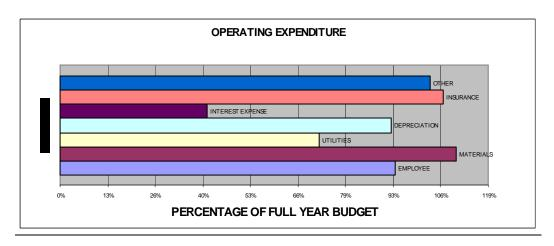
Operating income: Contribution revenue has spiked due to invoicing of grants for CCTV project work approved by the Office of Crime Prevention and the Attorney Generals Department. The nature of these funds, be it contribution or grants needs confirming and its impact in the graph over stated due to the smaller amount of contributions budgeted (\$941,526 revised) compared to grants (\$3,663,526 revised). Interest earnings continues to perform well, with several more term deposits set to mature in May. Interest earnings are influenced from having established loan funding for the depot administration building and having little construction costs thus far. Rates revenue is set to further improve on revised budget estimates. As reported to May's General Services Committee Meeting, the completion of a reconciliation project has identified \$206,614 in 2008/2009 back rates and \$308,784 in 09/10, plus ESL. These will be levied in May. The reconciliation involved comparing the Shires and

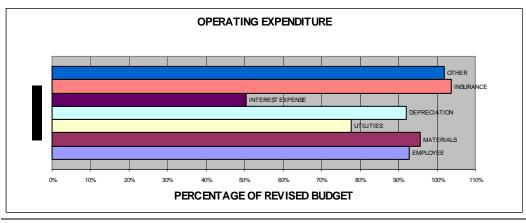
Landgates valuation registers. The final number of properties identified as having been undervalued in the Shires register was 250.





Operating expenditure: Insurance expenses have only marginally increased further over last months reported figures, Again, the receipt of retrospective adjusted premiums for prior years are funded from the insurance contingency reserve. Utility charges have increased due to the payment of street lighting invoices. Interest expense is under due to the timing of loan payments and by not establishing new loans until the second half of the year. Material purchases and salaries are on revised targets, having changed the accounting for HACC staff under unit costing requirements as program (material) costs.





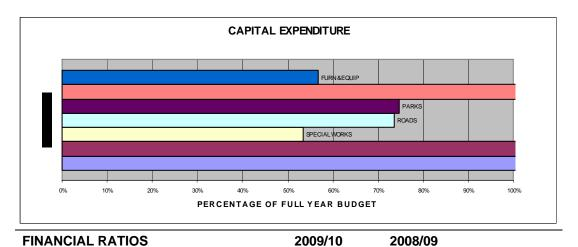
# Salaries and Wages

Having reviewed staff costs, year to date comparison to revised budgets shows as just under expected levels. This is affected by training and recent commencement of new staff which will bring the level of expenditure up over the next 3 months.

# Capital Expenditure

Calculated as follows:

The capital works programme, including both roadworks infrastructure and building construction is at 36.1% of revised budget based upon actual expenditure, with outstanding purchase orders of \$1,897,716 issued. This is influenced heavily by two projects, the \$5m Community Centre and the \$2.1m Depot Administration Building, both of which remain in their early stages. Capital income is down as a direct result with still no grant funding for the Community Centre (\$3.7m) received this year. Asset purchases have increased significantly on last month, at 67.1% of revised budget.



Current Ratio 4.6 : 1 1.11 : 1

\_\_\_\_\_

Current assets minus restricted current assets

Current liabilities minus liabilities

Current liabilities minus liabilities associated with restricted assets

The current ratio is used to evaluate the liquidity, or ability to meet short term debts.

<u>Untied Cash to Trade Creditors Ratio</u> 9.3 : 1 1.33

Calculated as follows:		Untied cash			
Unpaid trade creditors  The untied cash to trade creditors ratio indicates the ability of the Council to pay its trade creditors, in accordance with normal trading terms and conditions, using untied / unrestricted funds.					
Debt Ratio	2.22%	1.71%			
Calculated as follows:		Total liabilities			
Total assets  The debt ratio is a measure of the Council's liabilities as a percentage of its assets.  Generally the lower the ratio the greater the capacity to borrow, though a local government must include infrastructure assets in this calculation.					
Debt Service Ratio	0.29%	0.36%			
Calculated as follows:	-	Service Cost (Principal & Interest)  Available operating revenue			
The debt service ratio represents Council's ability to service debt out of uncommitted or general purpose funds available for operations. Self supporting loans should be taken into consideration when evaluating this ratio.					
FINANCIAL RATIOS (cont'd)	2009/10	2008/09			
Gross Debt to Revenue Ratio	10.88%	1.83%			
Calculated as follows:	-	Gross debt Total revenue			
The gross debt to revenue ratio illustrates Council's ability to cover gross debt with its revenue in any given year. The lower the percentage the greater the ability to service borrowings.					
Gross Debt to <u>Economically Realisable Assets Ratio</u>	2.02%	0.31%			
Calculated as follows:		Gross debt			
The gross debt to economically realisable assets ratio relates actual borrowings directly to tangible assets (excludes infrastructure assets). It illustrates a Council's reliance on borrowings to fund new projects and gives an indication as to its future.					
Rate Coverage Ratio	53.22%	47.55%			
Calculated as follows:		Net rate revenue Operating revenue			

The rates coverage ratio measures Council's dependence on rate revenue to fund operations. It is considered that a higher ratio would indicate a higher controllable dependency on rates revenue and less of a dependency on government grants.

Outstanding Rates Ratio	1.52%	2.36%	
Calculated as follows:		Rates outstanding	
		Rates collectable	

The outstanding rates ratio helps to determine the effectiveness of Council's rate collection procedures. The lower the ratio the better the collection policy and procedures. This ratio ignores pensioner rates deferrals due to their nature.

#### STATUTORY AND LEGAL IMPLICATIONS

7. Nil.

#### **POLICY IMPLICATIONS**

8. Nil.

# PUBLIC CONSULTATION/COMMUNICATION

9. Nil.

# FINANCIAL IMPLICATIONS

10. Nil.

# STRATEGIC AND SUSTAINABILITY IMPLICATIONS

11. Nil.

#### **OFFICER COMMENT**

12. Nil.

# COMMITTEE RECOMMENDATION TO COUNCIL GSC-67/2010

1. That the Financial Activity Statement reports for the period ending 31 May 2010 be received.

Moved: Cr Maureen Robinson Seconded: Cr Margaret Thomas

## 68. Debtors and Creditors Report

Previous Items: N/A

Responsible Officer Director Corporate Services

Corporate

Service Area:

File Reference: Applicant: Owner:

Attachment 1 – Debtors Report May 2010

(Attachments Page 50)

Attachment 2 – Creditors Report May 2010

(Attachments Page 51)

#### **PURPOSE**

1. To receive a monthly report on debtors and creditors.

#### **BACKGROUND**

- 2. Attached are reports detailing aged debtors and creditors as at 31 May 2010.
- 3. Council has requested information as to outstanding debtors and creditors be reported on a monthly basis.

# **DETAILS**

4. <u>Debtors</u>

See (Attachment 1) for details.

5. <u>Creditors</u>

See (Attachment 2) for details.

# STATUTORY AND LEGAL IMPLICATIONS

6. Nil.

# **POLICY IMPLICATIONS**

7. Nil.

# PUBLIC CONSULTATION/COMMUNICATION

8. Nil.

# FINANCIAL IMPLICATIONS

9. Nil.

# STRATEGIC AND SUSTAINABILITY IMPLICATIONS

10. Nil.

# **OFFICER COMMENT**

11. Nil.

# COMMITTEE RECOMMENDATION TO COUNCIL GSC-68/2010

1. That the outstanding debtors and creditors report as at 31 May 2010 be received.

Moved: Cr Maureen Robinson Seconded: Cr Allan Morton

## **69.** Rates Debtors Report

Previous Items: N/A

Responsible Officer Director Corporate Services

Service Area: Corporate

File Reference:

Applicant: N/A Owner: N/A

Attachment 1 – Rates Debtors Report May 2010

(Attachments Page 52)

#### **PURPOSE**

1. To receive a report on rates debtors as at 31 May 2010.

# **BACKGROUND**

2. Attached is the report detailing rates debtors as at 31 May 2010.

# **DETAILS**

3. Rates Debtors

See (Attachment 1) for details.

# STATUTORY AND LEGAL IMPLICATIONS

4. Nil.

# **POLICY IMPLICATIONS**

5. Nil.

# PUBLIC CONSULTATION/COMMUNICATION

6. Nil.

#### FINANCIAL IMPLICATIONS

7. Nil.

#### STRATEGIC AND SUSTAINABILITY IMPLICATIONS

8. Nil.

# **OFFICER COMMENT**

9. Nil.

# COMMITTEE RECOMMENDATION TO COUNCIL GSC- 69/2010

1. That the rates debtors report as at 31 May 2010 be received.

Moved: Cr Margaret Thomas Seconded: Cr Maureen Robinson

# 70. Asset Financing and Borrowing Policy

Previous Items: N/A

Responsible Officer Director Corporate Services

Service Area: Finance File Reference: FI-LNS-001

Applicant: N/A Owner: N/A

Attachments Attachment 1 – Current Policy FIN6 – Loan Borrowing

(Attachments Page 53)

Attachment 2 – New Policy – Financing and Borrowing

Policy (Attachments Page 54)

# **PURPOSE**

1. To consider the adoption of an expanded Asset Financing and Borrowing Policy to define Council's position in relation to the raising of loans.

#### **BACKGROUND**

- 2. The current Loan Borrowing Policy (FIN6) (Attachment 1) was adopted in 2002 and whilst recognising that there are circumstances in which borrowings can be appropriate does not provide guidelines to the Council for borrowing. In the past a number of Councils borrowed for inappropriate expenses and in order to ensure that a framework is in place for the Shire of Kalamunda, it is proposed to replace Policy FIN6 with the attached Asset Financing and Borrowing Policy (Attachment 2).
- 3. At a Budget Forum held on 10 June 2010 the new policy Asset Financing and Borrowing Policy was presented to Councillors and staff for their information and feedback. Following feedback, the original draft policy has been edited to make it less wordy.

# **DETAILS**

4. Nil.

# STATUTORY AND LEGAL IMPLICATIONS

5. Any borrowings will be conduced in accordance with relevant statutory requirements as contained in the Local Government Act 1995 and the Local Government (Financial Management) Regulations 1996.

## **POLICY IMPLICATIONS**

6. Policy FIN6 – Loan Borrowing to be replaced with Asset Financing and Borrowing Policy.

#### PUBLIC CONSULTATION/COMMUNICATION

7. Nil.

#### FINANCIAL IMPLICATIONS

8. Nil.

#### STRATEGIC AND SUSTAINABILITY IMPLICATIONS

9. Strategic Planning Implications

Not applicable.

- 10. Sustainability Implications
  - Social Implications

Not applicable.

• Economic Implications

Not applicable.

• Environmental Implications

Not applicable.

•

#### **OFFICER COMMENT**

11. Whilst the preferred policy position of the Shire of Kalamunda has broadly been to support no loans (except for Self Supporting loans), it is recognised that in order to ensure intergenerational equity in funding the acquisition, renewal or construction of assets, it may need to resort to the prudent use of loan borrowings, debt instruments or other finance or capital raising methodologies from time to time.

The existing adopted policy is not specific concerning the many issues surrounding this when it may be appropriate to fund projects through loans, and the draft submitted herewith seeks to create a set of definitions and guidelines for the future.

# COMMITTEE RECOMMENDATION TO COUNCIL GSC-70 /2010

1. That Council approve the adoption of the Asset Financing and Borrowing Policy and that it replace the current Loan Borrowing Policy (FIN6).

Moved: Cr Margaret Thomas Seconded: Cr Frank Lindsey

Declaration of financial/conflict of interests to be recorded prior to dealing with each item.

71. Munday Road, High Wycombe - Request for Traffic Calming Device

Previous Items: N/A

Responsible Officer Mahesh Singh

Service Area: Engineering Services
File Reference: IPE-103376; MN-08/GEN

Applicant: Owner:

Attachments: Attachment 1 - Petition with 39 signatories.

(Attachments Page 58)

Attachment 2 – Location Map (Attachments Page 60)

#### **PURPOSE**

1. To consider a petition requesting a traffic calming device on Munday Road, High Wycombe.

#### **BACKGROUND**

- 2. A petition, signed by 39 residents, shown at *(Attachment 1.)*, was received requesting the installation of a traffic calming device in Munday Road, High Wycombe.
- 3. There is no record of any previous complaints regarding speeding traffic in this street.

#### **DETAILS**

- 4. Munday Road is approximately 350 metres long and is located in a built up area, as shown at *(Attachment 2.)* Accordingly, the speed limit is 50km/hr.
- 5. A traffic survey was carried out in Munday Road, which showed an average daily traffic volume of 1,294 vehicles.
- 6. 85% of the vehicles were recorded travelling, at or below, 51.5 km/hr, while 95% of the vehicles travelled below 55.8 km/hr.
- 7. Four vehicles registered a speed of over 100 km/hr and one vehicle recorded the highest speed of 139 km/hr.

# STATUTORY AND LEGAL IMPLICATIONS

8. Nil

#### **POLICY IMPLICATIONS**

- 9. ENG13 Traffic Calming Programme Setting of Priorities.
- 10. Based upon the criteria specified under this policy, this project would result in a low priority score.

#### PUBLIC CONSULTATION/COMMUNICATION

- 11. The proponent of the petition, Mr Malcolm Jones, was contacted to inform him of the outcome of the traffic survey and to obtain more details regarding the difficulties being experienced in Munday Road. The main concern is with traffic speeding around the curves in Munday Road, with one resident having their letter box damaged beyond repair, due to a vehicle taking the curve too fast.
- 12. Mr Jones also reported that traffic has increased significantly in this street, after Worrell Road was re-opened at the intersection of Abernethy Road.

#### FINANCIAL IMPLICATIONS

13.

#### STRATEGIC AND SUSTAINABILITY IMPLICATIONS

- 14. Strategic Planning Implications
- 15. **Sustainability Implications** 
  - Social Implications
  - Economic Implications
  - Environmental Implications

#### OFFICER COMMENT

- 16. Since the traffic data shows 95% of vehicles drive under 55.8 km/hr, it is unlikely that the Police would be willing to show a regular presence in Munday Road, to take action to apprehend speeding vehicles. They generally expect residents to lodge complaints in respect to the vehicles involved in the hoon behaviour with specific registration details.
- 17. Traffic devices are useful in lowering the general speed in local roads; however, they do not help in preventing the odd speeding vehicle or hoon activity. In some cases irresponsible drivers take them on as a challenge to test their driving skills. In this case the odd speeding vehicle is more likely to cause damage to themselves or the property of others.
- 18. In this case 85% of the vehicles using Munday Road are travelling under 51.5 km/hr, indicating that the general speed in the street is within the desirable limit. Accordingly, installation of traffic calming devices in this street is not recommended.

# COMMITTEE RECOMMENDATION TO COUNCIL GSC-71/2010

1. That the request for the installation of a Traffic Calming Device on Munday Road, High Wycombe, is not supported.

Moved: Cr Maureen Robinson Seconded: Cr Peter Heggie

11.0	MOTIONS OF WHICH PREVIOUS NOTICE HAS BEEN GIVEN
11.1	Nil.
12.0	QUESTIONS BY MEMBERS WITHOUT NOTICE
12.1	Nil.
13.0	QUESTIONS BY MEMBERS OF WHICH DUE NOTICE HAS BEEN GIVEN
13.1	Nil.
14.0	URGENT BUSINESS APPROVED BY THE PERSON PRESIDING OR BY DECISION
14.1	Nil.
15.0	MATTERS CLOSED TO THE PUBLIC
15.1	Nil.
16.0	CLOSURE
	There being no further business, the Chairman declared the meeting closed at 6.41 pm.
	I confirm these Minutes to be a true and accurate record of the proceedings of this Council.
	SignedChairman

Dated this ......day of......2010